# EQUI-TREK®



HORSES

EQUI TREK





Weights and Dimensions 3500kg

External **Dimensions:** 

6140mm 2145mm Height: 2950mm Approx. Weight:

Front Axle Load: 1850KG Rear Axle Load: 2000KG Unladed Weight: 2320KG\* 3500KG Gross Weight: Towing Capacity: 2500KG

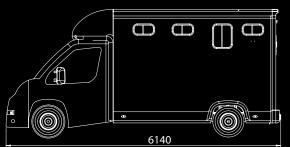
Length: Width: Height:

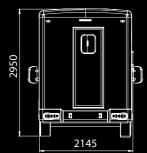
#### External **Dimensions:**

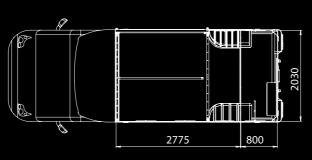
6400mm 2145mm 2950mm

#### Approx. Weight:

Front Axle Load: Rear Axle Load: Unladen Weight: Gross Weight: 4500KG Towing Capacity: 1500KG









Please note some images may show optional extras not included as part of the base specification.



0114 288 4411 • sales@equi-trek.com • www.equi-trek.com



0114 288 4411 • sales@equi-trek.com • www.equi-trek.com

## EQUI TREK®

## **Equi-Trek Sonic**

A compact, easy to drive horsebox, with a gross maximum weight of 3500kg, meaning it can be driven by anyone with a standard car licence. It is also available with a gross maximum weight of 4500kg to cater for the owner who requires a greater payload with upgraded axles to legally carry the extra load.

The Sonic is powered by a powerful HDI diesel engine which complies with the latest emission standards, giving effortless performance and outstanding economy.



It has the added benefit of a tack and changing area that is totally separate from the horses. This incorporates two saddle racks, two bridle racks and two coat hooks. There is also additional storage over the cab.

It has the ability to carry up to two horses safely and economically depending on size and weight.



### **Horse Area**

- Full Height Bulkhead
- Composite High Impact Kick Boards
- Composite Panels
- Full Width Collapsible Breast Bar
- Groom's Doors Between Horse Area and Living Area
- Head Divider
- LED Interior Light
- Light and Spacious Interior
- Full Height Ramp Standard (Split-Height Available)
- Safety Loading Doors
- Strong Aluminium Plank Floor with Dunlop Rubber
- Strong, Adjustable Partitions with PVC Skirt
- Two Horse and Two Haynet Tie Rings
- Storage Over Pod







### **New Cab & Chassis**

- Bluetooth
- Heated Wing Mirrors
- 140BHP HDI Peugeot Diesel Engine
- 6 Speed Gearbox
- Emergency Brake Assist
- Lane Departure Warning
- DAB Radio with USB Port
- Remote Central Locking
- Deadlocks on Doors
- Immobiliser with Transponder
- Service Every 32,000 Miles or Two Years

- UK Three Year/100,000
  Mile Warranty
- Variable Power Steering







### Tack/Changing Area

- Cushion Flooring
- Two Saddle Racks and Two Bridle Racks
- Interior Light
- · Opening Windows
- Two Coat Hooks





